

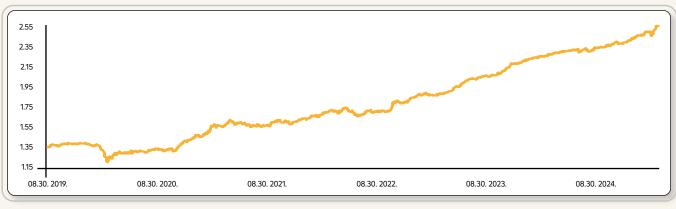
With its actively managed portfolio the Fund invests in the global equity markets along a total return investment strategy. Although the fund looks for investment opportunities on the global equity markets, it is not a pure equity fund. There isn't any dedicated equity weight, the portfolio manager can decide on the equity risk taken according to the market outlook and his own expectations. If the market situation looks unfavourable, the fund can hedge its equity exposure. The fund manager complements the equity portfolio with derivative positions which reflects to his macroeconomic expectations.

Recommended minimum investment horizon:

KID risk level (SRRI) The EUR and USD series can have different risk ratings.



# **PERFORMANCE DURING THE ACTUAL INVESTMENT STRATEGY** SHARE CLASS 'A' (HUF)



Past performance is not garantee of future performance.

# **INTRODUCTION OF THE FUND**

Share classes	"A" series	"E" series	"U" series		
Currency	HUF	EUR	USD		
Investment strategy inception date	31.08.2019.	18.06.2021.	18.06.2021.		
ISIN	HU0000703707	HU0000727805	HU0000727813		
Price	2,493447 HUF	1,277668 €	1,346077 USD		
Share class net asset value	53 334 096 050 HUF	51 348 811 €	15 402 473 USD		
Total net asset value	81 414 601 317 HUF				
Category	total return fund				



DÁVID PEKÁR the fund's portfolio manager



6



RETURN	3 month*	6 month*	1 year	3 year	5 year	Since actually investment strategy
"A" series (HUF)	5,44%	8,92%	12,15%	14,26%	14,31%	11,54%
"E" series (EUR)	4,94%	7,13%	8,00%	7, <b>9</b> 1%	-	7,48%
"U" series (USD)	6,35%	8,58%	10,16%	9,80%	-	9,19%

DEVIATIO	DN	3 month*	6 month*	1 year	3 year	5 year	Since actually investment strategy
"A" seri (HUF)	es	4,48%	3,83%	3,57%	4,04%	5,02%	5,61%
"E" seri (EUR)	es	4,73%	3,84%	3,55%	4,15%	-	4,56%
"U" seri (USD)	es	4,86%	4,09%	3,75%	4,50%	-	4,85%

\*in-year figures, not annualized.

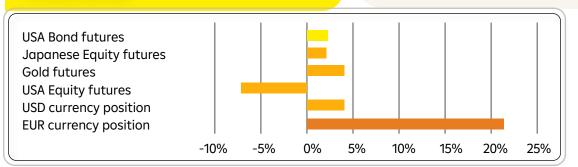
Past performance is not garantee of future performance.

# **TOP EQUITIES**

MSCI POLAND	Poland	Equity index
VIENNA INSURANCE	Ausztria	Insurance
СТР	Netherlands	Commercial properties
EUROBANK ERGASIAS	Greece	Bank sector
ALPHA BANK	Greece	Bank sector
BITCOIN	USA	ETF
OTP	Hungary	Bank sector
NATIONAL BANK OF GREECE	Greece	Bank sector
ASML	Netherlands	Mechanical engineering
PEPCO	Poland	Commerce

30.04.2025.

# **FUTURES POSITION**

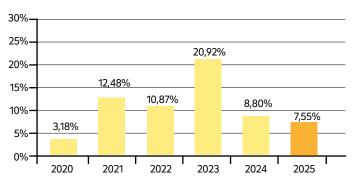


#### Disclaimer

The information provided in this document is only for informative purposes, it is not complete and does not count as an offer, investment or audit counselling. Raiffeisen Investment Fund Ltd. is in no way responsible for the information, fact, news, their completeness or inaccuracies, their changes occurring in the meantime, and the consequences of its usage causing any monetary and non-monetary damage.

The information, fact, news and any interpretation, explanation, observation, statement represents Raiffeisen Investment Fund Ltd.'s professional opinion at the moment of the creation of this document, it does not contain any guidance concerning future trends, any change in expectations, monetary, economical nor market conditions. Before making any investment decision, read and inform carefully about the investment policy, distributional charges and possible risks concerning the investment from the IF's Key Investor Information Document and the official Prospect, which are available at the place of distribution and on the official website of the investment fund (alapok.raiffeisen.hu). This document is considered as marketing communication according to Kbftv 4. §, (1) paragraph 55. point the manager of the funds is Raiffeisen Investment Fund Ltd., (H-EN-III-187/2015.), distributor is Raiffeisen Bank Zrt. (22/1992., member of BET - Budapest Stock Exchange).

#### RETURNS FOR THE LAST 5 YEARS AND THE CURRENT YEAR "A" SERIES HUF



Past performance is not garantee of future performance. The 2025. data is not annualized.

#### **BOND AND EQUITY POSITIONS**

18,73%	Cash
7,58%	Corporate Bond guaranteed by the goverment
26,81%	Corporate Bond
2,39%	Hungarian Goverment Bond
5,03%	Foreign Government Bond
1,36%	Hungarian Equities
16,06%	Europen Equities
0,77%	Japan Equities
11,69%	USA Equities
3,07%	Polish Equities
0,65%	Swiss Equities
0,88%	Canadian Equities
0,51%	Mexican Equities
1,36%	Bitcoin
3,10%	Real estate
0,56%	Ethereum

