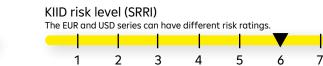
<complex-block>

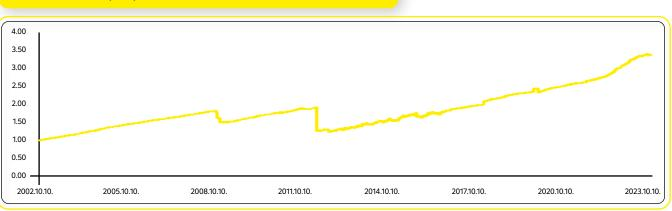
Raiffeisen Real Estate Fund

The portfolio consists of commercial real estates and the investors can benefit from the property management and from the property rental. More than half of the portfolio consists of office buildings located in Budapest almost 30% of the assets are invested in shopping centres. The rest of the portfolio consists of industrial and logistic buildings located in the agglomeration and in countryside cities.





PERFORMANCE DURING THE ACTUAL INVESTMENT STRATEGY SHARE CLASS 'A' (HUF)



INTRODUCTION OF THE FUND

share classes	A series	D series	U series	A "180" series	D "180" series	U "180" series
Currency	HUF	EUR	USD	HUF	EUR	USD
investment stra- tegy inception date	15.08.2005.	22.11.2016.	09.01.2017.	26.03.2020.	26.03.2020.	26.03.2020.
ISIN	HU0000707864	HU0000717954	HU0000719190	HU0000724828	HU0000724802	HU0000724810
price	3,401034 Ft	1,537041 €	1,600290 USD	1,475172 Ft	1,185394 €	1,343498 USD
share class net asset value	24 038 189 155 Ft	76 651 004 €	30 415 785 USD	213 066 212 Ft	1 662 138 €	420 110 USD
total net asset value	73 007 313 907 Ft					
category	real estate fund					



Raiffeisen Real Estate Fund

RETURN	3 month*	6 month*	1 year	3 year	5 year	Since actually investment strategy
"A" series (HUF)	0,64%	2,22%	10,09%	10,43%	8,56%	5,86%
"D" series (EUR)	-0,68%	-0,95%	0,74%	3,09%	3,84%	5,97%
"U" series (USD)	-0,27%	-0,19%	2,35%	4,52%	5,50%	7,41%

DEVIATION	3 month*	6 month*	1 year	3 year	5 year	Since actually investment strategy
"A" series (HUF)	2,06%	2,09%	1,71%	1,40%	2,79%	3,02%
"E" series (EUR)	2,10%	2,23%	1,72%	1,28%	2,72%	3,00%
"U" series (USD)	2,06%	2,10%	1,63%	1,29%	2,73%	3,14%

*in-year figures, not annualized.

Past performance is not garantee of future performance.

TOP 5 PROPERTY

Parkway Office building, Budapest	33,23%
Rózsakert shopping center, Budapest	11,33%
Szinvapark shopping center, Miskolc	11,30%
Dévai Center Office building, Budapest	9,07%
Dana I. Industrial Property, Győr	6,36%

COMPOSITION OF REAL ESTATE PORTFOLIO

52,05% Office buildings

29,87% Retail and service

08% Industrial, logistic

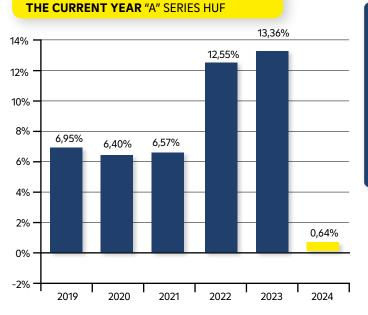
Since actually 3 6 RETURN 1 year 3 year 5 year investment month* month* strategy ,A180" series 10,81% 10,18% 0,54% 2.33% 10,63% _ (HUF) "D180" series -0.71% -1,03% 0,67% 3,15% _ 4,33% (EUR) "U180" series -0,37% -0,22% 2,44% 4,78% _ 7,64% (USD)

	DEVIATION	3 month*	6 month*	1 year	3 year	5 year	Since actually investment strategy
	"A180" series (HUF)	2,10%	2,25%	1,91%	1,67%	-	2,16%
	"D180" series (EUR)	2,10%	2,25%	1,76%	1,31%	-	1,25%
	"U180" series (USD)	2,11%	2,25%	1,76%	1,39%	-	3,29%

*in-year figures, not annualized.

Past performance is not garantee of future performance.

RETURNS FOR THE LAST 5 YEARS AND



Past performance is not garantee of future performance. The 2024. data is not annualized.

Disclaimer

The information provided in this document is only for informative purposes, it is not complete and does not count as an offer, investment or audit counselling. Raiffeisen Investment Fund Ltd. is in no way responsible for the information, fact, news, their completeness or inaccuracies, their changes occurring in the meantime, and the consequences of its usage causing any monetary and non-monetary damage.

The information, fact, news and any interpretation, explanation, observation, statement represents Raiffeisen Investment Fund Ltd.'s professional opinion at the moment of the creation of this document, it does not contain any guidance concerning future trends, any change in expectations, monetary, economical nor market conditions. Before making any investment decision, read and inform carefully about the investment policy, distributional charges and possible risks concerning the investment from the IF's Key Investor Information Document and the official Prospect, which are available at the place of distribution and on the official website of the investment fund (alapok.raiffeisen.hu). This document is considered as marketing communication according to Kbftv 4. §, (1) paragraph 55, point the manager of the funds is Raiffeisen Investment Fund Ltd., (H–EN–III-187/2015.), distributor is Raiffeisen Bank Zrt. (22/1992., member of BET - Budapest Stock Exchange).

